



THE HUSTLER® ADVANTAGE

SMOOTHTRAK™ STEERING

Developed over decades of experience. Precision control designed to help trim and maneuver easily around obstacles.

INTEGRATED PARK BRAKE

Hustler was the first to integrate the parking brake into the twin-lever design. This design was patented for years and continues to be a great safety feature for operators.

FABRICATED DECKS

Our fabricated welded-steel decks are designed to handle harsh conditions. Heavy-gauge steel and reinforced impact areas help prolong the life of the deck.

TOUGH FRAMES

Fabricated welded-steel frames, thick front axles and forks with heavy-duty caster yokes help your mower last for years. Our frames are tested for thousands of hours on concrete test tracks with inclines and embankments.

SIMPLE DESIGN

Who wants something you can't work on yourself? More engineering doesn't always mean more parts or more complexity. Quite the opposite. We engineer our mowers for easy serviceability with flip-up seat pans, removable floor pans, and vented pulley covers.

PRECISION CUT QUALITY

Our decks are not only tough, but engineered to provide a clean, crisp cut. This comes from decades of learning how the airflow inside the deck stands grass blades up during the cut. The result is an even cut and defined stripes.













COMMERCIAL MOWERS

OVERVIEW

RIDE-ON MOWERS	STAND-ON	WALK-BEHIND
FASTRAK [®]	SURFER PRO	TRIMSTAR®
FASTRAK® SDX	SUPER S®	
X-ONE®	SUPER SF	
X-RIDE®		
SUPER Z®		
HYPERDRIVE®		
DIESEL Z		
SUPER 104®		

OTHER PRODUCTS AVAILABLE

RESIDENTIAL MOWERS

GENERATORS AND INVERTERS

PRESSURE WASHERS







HUSTLER TECHNOLOGY

AVAILABLE ON THE FOLLOWING MOWERS:

HyperDrive Super 104

HYPERDRIVE SYSTEM

Reducing the temperature of the oil in your wheel motors is key to extending the life of your hydraulic system. Hustler's exclusive HyperDrive system helps do just that with temperature regulation and tough components designed to keep your mower at peak performance. Featuring a 5-year / 3,000-hour limited warranty on the hydraulic system (warranty available on the HyperDrive mower only).



Warranty available on HyperDrive mower only



9" Fan & High-Capacity Oil Cooler with Hot Oil Shuttle



Large Oil Reservoir



Parker TG280® Wheel Motors



Industrial-Grade Slipper Piston Pumps

AVAILABLE ON THE FOLLOWING MOWERS:

X-ONE Super Z Super S HyperDrive

Super SF

VX™ DECK TECHNOLOGY

The Hustler VX Deck is engineered for extreme vacuum. The deck is designed to draw grass and leaves up into the mower blades, helping achieve a consistent cut.

1. ANTI-SCALP WHEELS

Located outside the deck to help keep the air channel unobstructed.

2. HIGH SAIL BLADES

Helps generate lift.

3. BLADE BOLT PROTECTORS

Helps protect the bolts from being sheared off from uneven ground or hard debris.

4. 7 GA DECKPLATE WITH 7 GA STAMPED SPINDLE MOUNTS

Designed for durability and long life in sandy conditions.

(5.) FRONT OF THE DECK

11 GA bull nose/ramp.

(6.) FULL WIDTH AIR CHANNEL

Open across the entire front deck, designed to allow crossflow in front of the cutting chamber to aid vacuum across the width of the deck.

(7.) "SHARP" WRAPPER INTERSECTIONS

Help minimize air flow across the back of the deck.

(8.) INTERNAL FRONT WALL HEIGHT

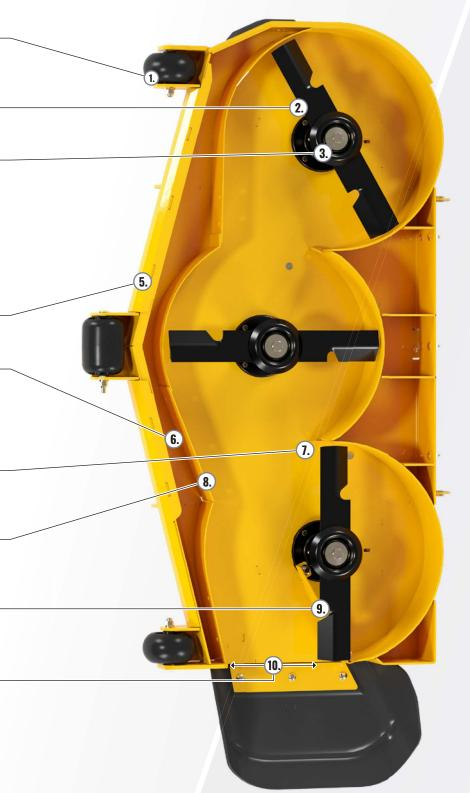
Designed to help grass stand back up prior to being out.

9. "CUT-OFF" BAFFLE

Designed to help throughput and balance of airflow through the deck.

(10.) FRONT WALL TO BLADE DISTANCE

Opened to allow for adequate grass throughput and aid in provide even clipping dispersal.



VX[™] **DECKS**



- 1. ANTI-SCALP WHEELS
- 2... HIGH SAIL BLADES
- 3.) BLADE BOLT PROTECTORS
- 4. 7 GA DECKPLATE WITH 7 GA
 STAMPED SPINDLE MOUNTS
- **5.** FRONT OF THE DECK
- 6.) FULL WIDTH AIR CHANNEL
- 7.) "SHARP" WRAPPER INTERSECTIONS
- 8. INTERNAL FRONT WALL HEIGHT
- 9. "CUT-OFF" BAFFLE
- (10.) FRONT WALL TO BLADE DISTANCE



VX4[®] DECK TECHNOLOGY

AVAILABLE ON THE FOLLOWING MOWERS:

Super Z HyperDrive Diesel Z X-Ride

The VX4 Deck combines four performance features to help provide a quick, clean, and professional looking cut: Versatility, Velocity, Vacuum, and Volume. The combination allows professionals to move grass through the deck efficiently and consistently.

DECK FEATURES FORMED DISCHARGE STIFFENER For rigidity to help movement at the discharge opening. DECKPLATE REINFORCEMENT 7 GA steel along the top of the deck is engineered to provide continuous support from front to back and to help prevent the deck from bending. STAMPED DECK DOUBLERS Stamped 7 GAsteel around the spindle mount areas creates a 3.8" total thickness designed to support the spindle and add strength to the deck. FORMED BUMP BAR Angled contact surface formed and engineered to help protect the deck by deflecting impacts. WEAR GUARD Poly replaceable wear plate helps protect deck trim edge and obstacles from damage. **DECK GUARDS** 3/8" thick guard helps protect the integrity of the deck from side impacts.

VX4[®] DECKS



UNDERSIDE OF DECK FEATURES

1.) ADJUSTABLE FRONT BAFFLE

Allows for adjusting the deck according to mowing season and grass type for a precise cut.

2. DECK WRAPPERS

7 GA deck wrappers help fortify the deckplate.

(3.) FRONT ANTI-SCALP WHEEL

Anti-scalp wheels with internal bushings help protect.

4.) HEAVY GAUGE MOUNTS

Angled contact surface formed and engineered to help protect the deck by deflecting impacts.

SPINDLE IMPROVEMENTS

DEBRIS SHIELD

Designed to protect the top bearing from water, dirt, and debris.

RELIEF FITTING

Designed to protect seals from overpressure when filling with grease.

DUCTILE CAST IRON HOUSING

Helps provide protection for the spindles.

GREASE ZERK

Easy access to grease the spindles.

BLADE BOLT PROTECTORS

Designed to protect the bolts from being sheared off from uneven ground or hard debris.



DECK SIZE / ENGINE						
48"	22 HP*	Kawasaki [®] FT691				
48" RD	22 HP*	Kawasaki [®] FT691				
54"	22 HP*	Kawasaki° FT691				
54" RD	22 HP*	Kawasaki [®] FT691				
60"	24 HP*	Kawasaki [®] FT730				

4YR/750 HR Limited Warranty^{**}





HIGH-BACK SUSPENSION SEAT

High-back seat with suspension to help shield the operator from bumps and EVC cushion designed to help take pressure off the tailbone and lower back.



COMMERCIAL-GRADE KAWASAKI® FT ENGINE

With Vortical Air Filtration. Cleans debris to help extend engine life.



DUAL ROTO-MOLDED FUEL TANKS

8.5 gallon fuel capacity and duel fuel gauges.

^{*}As rated by the engine manufacturer.
**See owner's manual for warranty details and information. Certain restrictions apply.

UPGRADES FOUND ON THE



DECK SIZE / ENGINE						
48"	22 HP*	Kawasaki [®] FX691				
54"	22 HP*	Kawasaki [®] FX691				
60"	23.5 HP*	Kawasaki [®] FX730				

MORE WARRANTY COVERAGE

4YR/1000 HR Limited Warranty**

Compared to 4 YR / 750 HR limited warranty





EXTRA HIGH-BACK SUSPENSION SEAT Higher backrest and more bolstered back cushion.



KAWASAKI® FX ENGINE Full commercial remote canister air cleaner



LARGER TRANSMISSIONS Hydro-Gear® ZT-3400™

^{*}As rated by the engine manufacturer.

**See owner's manual for warranty details and information. Certain restrictions apply.

FASTRAK

SERIES —

SHARED FEATURES

1.) MAGNETIC TOP PIN DECK LIFT SYSTEM

Adjust the deck height between 1.5"-4.5" with your foot.

2. CAST DECK HANGERS

Designed to help improve durability.

3. EASY SERVICEABILITY

Flip-up seat pan, removable floor pan, and toolless removable pulley covers to make maintenance easy and simple.

4.) WELDED STEEL DECK

10 GA welded fabricated steel.

(5.) FRONT AND REAR TIE DOWNS

1.5" x 3" tubular steel fabricated frame with front and rear tie downs.

6. SMOOTHTRAK™ STEERING

Precision control designed to help trim and maneuver easily around obstacles.

(7.) LESS CLUTTER UNDER SEAT

Provides airflow aiding in keeping transmissions cooler.

(8.) TRANSMISSIONS

Serviceable Hydro-Gear® transmissions.





FASTRAK SERIES SHARED FEATURES








- 1.) MAGNETIC TOP PIN DECK LIFT SYSTEM
- 2. CAST DECK HANGERS
- 3. EASY SERVICEABILITY
- 4. WELDED STEEL DECK
- (5.) FRONT AND REAR TIE DOWNS
- **6.**) SMOOTHTRAK™ STEERING
- 7.) LESS CLUTTER UNDER SEAT
- **8.** HYDRO-GEAR® TRANSMISSIONS

HYDRO-GEAR® TRANSMISSIONS



X-ONE

DECK SIZE / ENGINE							
52"	27 HP*	Kawasaki [®] FX850					
54" RD	27 HP*	Kawasaki [®] FX850					
60"	27 HP*	Kawasaki [®] FX850					
60" RD	27 HP*	Kawasaki [®] FX850					
60"	29.5 HP*	Kawasaki [®] FX850 EFI					
72"	27 HP*	Kawasaki [®] FX850					
72:"	29.5 HP*	Kawasaki [®] FX850 EFI					

5YR/1200 HR Limited Warranty**

First 2 years no hour limit.





VX[™] DECK

Fabricated 7GA steel engineered for extreme vacuum to deliver an excellent after cut appearance.



I3M™ SUSPENSION SEAT

High-back seat with adjustable armrests and 3-inch travel range.



COMMERCIAL-GRADE ENGINES

Kawasaki° FX, Vanguard° BigBlock™ w/ Oil Guard, and KOHLER® Command Pro Engine options backed by 3-year limited warranties**

^{*}As rated by the engine manufacturer.
**See owner's manual for warranty details and information. Certain restrictions apply.



PRODUCT FEATURES

1.) FABRICATED FRAME

1.5" x 3.0" steel single piece fabricated frame.

(2.) FOOT OPERATED DECK LIFT

Easily adjust the deck height between 1"-5.5" with your foot.

3.) VX DECK

Fabricated 7GA steel engineered for extreme vacuum for performance and cut quality.

4.) SMOOTHTRAK™ STEERING

Precision control to help trim and maneuver easily around obstacles.

5. COMMERCIAL-GRADE TORQUE

Hydro-Gear ZT-4400[™].

6. I3M[™] SEAT

High-back seat with adjustable armrests and 3-inch suspension travel range.







FULL SUSPENSION PLATFORM



FAST TOOLLESS ONE-HAND ADJUSTABILITY



5 LEVELS OF ADJUSTABILITY



4" OF TRAVEL

^{*}As rated by the engine manufacturer. **See owner's manual for warranty details and information. Certain restrictions apply.

PRODUCT FEATURES

FABRICATED FRAME

1.5" x 3.0" steel single piece fabricated frame.

FOOT OPERATED DECK LIFT

Easily adjust the deck height between 1"–5.5" with your foot.

3. VX4 DECK

Fabricated 7GA steel engineered for extreme vacuum for performance and cut quality.

SMOOTHTRAK™ STEERING

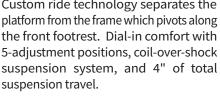
Precision control to help trim and maneuver easily around obstacles.

COMMERCIAL-GRADE SEAT

Bolstered high-back seat with padded armrests and adjustable back.

CUSTOM RIDE TECHNOLOGY

Custom ride technology separates the






SUPER Z

	DECK SIZE / ENGINE							
54	."	27 HP*	Kawasaki [®] FX850					
60	"	27 HP*	Kawasaki [®] FX850					
60	"	35 HP*	Kawasaki [®] FX1000					
60	"RD	35 HP*	Kawasaki [®] FX1000					
60	"VX	35 HP*	Kawasaki [®] FX1000					
60	"	38.5 HP*	Kawasaki [®] FX1000 EFI					
72	"	35 HP*	Kawasaki [®] FX1000					
72	"RD	35 HP*	Kawasaki [®] FX1000					
72	"	38.5 HP*	Kawasaki [®] FX1000 EFI					

5YR/1200 HR Limited Warranty[★]

First 2 years no hour limit.





COMMERCIAL-GRADE TORQUE Hydro-Gear 21 cc PY pumps and Parker TG wheel motors.



HEAVY-DUTY HYDRAULICS with 3 GAL oil reservoir, oil cooler w/fan, & hot oil shuttle.



KAWASAKI FX & FX EFI ENGINES Kawasaki FX1000 EFI also available.

^{*}As rated by the engine manufacturer.

**See owner's manual for warranty details and information. Certain restrictions apply.

SUPER Z

PRODUCT FEATURES

1.) FOOT OPERATED DECK LIFT

Easily adjust the deck height between 1"-5.5" with your foot.

2. EASY SERVICEABILITY

Flip-up seat pan, removable floor pan, and vented pulley covers for easy and simple maintenance.

3.) VX4® DECK

Fabricated 7GA steel engineered for extreme vacuum for performance and cut quality.

4. SMOOTHTRAK™ STEERING

Precision control to help trim and maneuver easily around obstacles.

5. LARGE FUEL CAPACITY

Dual fuel tank w/12 gallon fuel capacity.

(6.) I3M™ SUSPENSION SEAT

High-back seat with adjustable armrests and 3-inch suspension travel range.



HYPERDRIVE

	DECK SIZE / ENGINE							
60"	35 HP*	Kawasaki [®] FX1000						
60" RD	38.5 HP*	Kawasaki [®] FX1000 EFI						
60"vx	38.5 HP*	Kawasaki [®] FX1000 EFI						
60"	40 HP*	Vanguard® BigBlock EFI w/ Oil Guard						
72"	35 HP*	Kawasaki° FX1000						
72"	38.5 HP*	Kawasaki [®] FX1000 EFI						
72" RD	38.5 HP*	Kawasaki [®] FX1000 EFI						
72"	40 HP*	Vanguard® BigBlock® w/ Oil Guard						

5YR/1200 HR Limited Warranty^{**} First 2 years no hour limit.







HYPERDRIVE® HYDRO SYSTEM

Features industrial-grade pumps and motors to handle tough jobs and long days.



OPTIONAL VANGUARD BIG BLOCK ENGINE w/OIL GUARD 500 hour oil change.



INDUSTRIAL-GRADE SLIPPER PISTON PUMPS

These kinds of pumps are typically found on larger equipment like skid steers.

^{*}As rated by the engine manufacturer.

**See owner's manual for warranty details and information. Certain restrictions apply.

HYPERDRIVE

PRODUCT FEATURES

1.) FOOT OPERATED DECK LIFT

Easily adjust the deck height between 1"-5.5" with your foot.

2.) EASY SERVICEABILITY

Flip-up seat pan, removable floor pan, and vented pulley covers for easy and simple maintenance.

(3.) VX4® DECK

Fabricated 7GA steel engineered for extreme vacuum for performance and cut quality.

4.) SMOOTHTRAK™ STEERING

Precision control to help trim and maneuver easily around obstacles.

5. AMPLE TORQUE

Danfoss DDC-20 pumps and Parker TG wheel motors.

(6.) I3M™ SUSPENSION SEAT

High-back seat with adjustable armrests and 3-inch suspension travel range.







SERVICE ACCESS Removable back cover for maintenance access.



I3M™ SUSPENSION SEAT High-back seat with adjustable armrests and 3-inch travel range.



PATENTED BELT DRIVE SYSTEM Helps provide long-life to the machine.

^{*}As rated by the engine manufacturer. **See owner's manual for warranty details and information. Certain restrictions apply.

PRODUCT FEATURES

1.) FORMED BUMP BAR

Angled contact surface formed and engineered to protect the deck by deflecting impacts.

2. VX4® DECK

Fabricated 7 GA steel deck engineered to help move grass at high speed while maintaining cut-quality.

3.) REINFORCED EDGE

1.5" x .375" steel bar.

4.) TOP ACCESS

Top hatch opens for access to service points.

5.) 14.4 US GALLON FUEL CAPACITY

6. FILTER ACCESS

Easy access to slide out filter.



SUPER 104





HYPERDRIVE HYDRO SYSTEM

Features industrial-grade pumps and motors to handle tough jobs and long days.



104" WIDTH OF CUT

Widest zero-turn available from Hustler Turf.



80" TRANSPORT WIDTH

Fits most trailers making it easy to transport from job-to-job.

^{*}As rated by the engine manufacturer.

**See owner's manual for warranty details and information. Certain restrictions apply.

SUPER 104

PRODUCT FEATURES

1.) HYPERDRIVE® HYDRO SYSTEM

Features industrial-grade pumps and motors to handle tough jobs and long days.

(2.) COMMERCIAL-GRADE ENGINES

Vanguard Big Block™ EFI with Oil Guard, Kawasaki FX1000 EFI engine options.

3.) SMOOTHTRAK STEERING

Precision control designed to help trim and maneuver easily around obstacles.

4.) HYDRAULIC WINGS

Easily Raise and lower wings for transporting

HYDRAULIC DECK

(5.) HEIGHT ADJUSTMENT

Raising and lowering your cutting height is easy.

6.) I4M SUSPENSION SEAT

High-back seat with adjustable armrests and 4-inch travel range.







KAWASAKI FS ENGINE

15 HP* Commercial FS541 V-Twin Engine.



FABRICATED DECKS

Fabricated 7GA and 11GA steel decks, engineered for extreme vacuum performance and cut quality.



SMOOTHTRAK STEERING

Precision control designed to help trim and maneuver easily around obstacles.

^{*}As rated by the engine manufacturer.

**See owner's manual for warranty details and information. Certain restrictions apply.

SURFER PRO

PRODUCT FEATURES

1.) SEMI PNEUMATIC FRONT TIRES

11" front tires.

2.) KAWASAKI FS541 ENGINE

15 HP*

(3.) 34" & 48" DECKS

Fabricated steel decks for durability.

4.) SMALL FOOTPRINT

Just 59" in length for easy storage and trailering.

5. CUT HEIGHT ADJUSTMENT

Hand operated lever and pin to easily adjust deck/cutting height.

6. 2 GALLON FUEL CAPACITY

(7.) HYDRO-GEAR ZT-1800 TRANSMISSIONS

8. 18" DRIVE TIRES

Helps provide stability and traction.

9. PARK BRAKE

Hand operated lever to set the park brake.



SUPER S

DECK SIZE / ENGINE							
36"	19 HP*	Kawasaki [®] FX600					
48"	22 HP*	Kawasaki [®] FX691					
52"	27 HP*	Kawasaki° FX850					
52"	29.5 HP*	Kawasaki [®] FX850 EFI					
60"	27 HP*	Kawasaki [®] FX850					
60"	29.5 HP*	Kawasaki [®] FX850 EFI					




First 2 years no hour limit.






COMPACT STANCE

Perfect for tight spaces and trailering from job-to-job.



VX DECK

Fabricated 7 GA steel deck, engineered for extreme vacuum performance and cut quality.



SMOOTHTRAK™ STEERING

Precision control designed to help trim and maneuver easily around obstacles.

^{*}As rated by the engine manufacturer.

**See owner's manual for warranty details and information. Certain restrictions apply.

SUPER 5

PRODUCT FEATURES

1. PARK BRAKE

Hand operated lever to set the park brake.

2.) CUT HEIGHT ADJUSTMENT

Hand operated lever and pin to adjust deck/cutting height.

3.) SERVICE FRIENDLY DESIGN

Designed to make maintenance and service fast and easy.

4.) PULLEY COVER

Toolless removable pulley covers for easy maintenance.

5.) 24" REAR DRIVE TIRES

For superior Traction. (48", 52", 60")

6.) ADJUSTABLE SPEED CONTROLS

Allows you to go at your own pace for control. Also helps with training new operators.

(7.) ADJUSTABLE FOOT PLATFORM

Spring loaded suspension platform designed for all-day comfort.

8.) WIDE OPERATOR PLATFORM

For mowing comfort and operator stability.



SUPER SF

DECK SIZE / ENGINE 60" Kawasaki[®] FX1000 EFI 38.5 HP* Vanguard[®] BigBlock[™]EFI 60" 40 HP* w/ Oil Guard 72" 38.5 HP* Kawasaki® FX1000 EFI 72" 40 HP* Vanguard[®] BigBlock[™]EFI w/ Oil Guard







STRONG HYDRAULICS

Hydro-Gear® 21cc pumps and Parker TG wheel motors



VX DECK

Fabricated 7 GA steel deck, engineered for extreme vacuum performance and cut quality.



DUAL FUEL TANKS 13.9" gal fuel capacity

^{*}As rated by the engine manufacturer.

**See owner's manual for warranty details and information. Certain restrictions apply.

SUPER SF

PRODUCT FEATURES

1.) SEMI PNEUMATIC FRONT TIRES

13" front tires.

2.) ELECTRIC ACTUATOR DECK LIFT

Easily adjust your cutting height from 2.0" to 5.5".

3.) 60" AND 72" VX DECKS

7 GA deckplate with 7 GA stamped spindle mounts and 11 GA bull nose leading edge.

4.) HYDRO OIL COOLER

8" fan and 6-quart reservoir capacity.

(5.) KAWASAKI FX EFI AND VANGUARD EFI OIL GUARD ENGINES

38.5 and 40 HP* options.

6. SERVICE FRIENDLY DESIGN

Designed to make maintenance and service fast and easy.

(7.) LARGE REAR TIRES

26" x 12" rear tires help with stability and traction.

(8.) SPEED CONTROL BAR ADJUSTMENT

Up to 15 MPH with reduced speed up to $10 \, \text{MPH}$.



TRIMSTAR

DECK SIZE / ENGINE								
36"	15 HP*	Kawasaki [®] FS541 ^{Electric Start}						
48"	18.5 HP*	Kawasaki [®] FS600 Electric Start						
54"	22 HP*	Kawasaki® FS651 Electric Start						
60"	23 HP*	Kawasaki® FS691 Electric Start						







WELDED STEEL DECK

10 GA plus 11 GA reinforced steel with 11 GA formed channel rolled edge (36" deck is 7 GA plus 11 GA reinforced steel).



DUAL HYDRO SYSTEM

Hydro-Gear ZT-2800° transmissions aid in traction and performance.



COMPACT STANCE

Ideal for tight spaces and for trailering from job-to-job.

^{*}As rated by the engine manufacturer.

**See owner's manual for warranty details and information. Certain restrictions apply.

TRIMSTAR

PRODUCT FEATURES

1.) SMOOTHTRAK™ STEERING

Precision control designed to help trim and maneuver easily around obstacles.

2.) H-BAR® STEERING

Patented H-Bar® Steering is easy-to-use, designed to minimize operator fatigue, and aid in training new operators

3. 3.4 US GALLON FUEL CAPACITY

4. DECK LIFT

Easy-to-operate deck lift makes deck height adjustment a breeze.

5.) SERVICE FRIENDLY DESIGN

Designed to make maintenance and service simple and easy.

6.) 20" DRIVE TIRES



manufacturer

Specifications are subject to change without notice.

FASTRAK[®]

FASTRAK® SDX X-ONE®

Hitch kit

■ Michelin® X® Tweel® Turf







DECK SIZE & ENGINE	48" 22 HP* Kawasaki [®] FT691 48" 22 HP* Kawasaki [®] FT691 48" 22 HP* Kawasaki [®] FT691 54" 22 HP* Kawasaki [®] FT691 54"RD 22 HP* Kawasaki [®] FT691 60" 24.5 HP* Kawasaki [®] FT730	48" 22 нр* Kawasaki [®] FT691 54" 22 нр* Kawasaki [®] FT691 60" 23.5 нр* Kawasaki [®] FT730	52" 27 HP* Kawasaki® FX850 54" RD 27 HP* Kawasaki® FX850 60" 27 HP* Kawasaki® FX850 60" RD 27 HP* Kawasaki® FX850 60" 29.5 HP* Kawasaki® FX850 EFI 72" 27 HP* Kawasaki® FX850 EFI 72:" 29.5 HP* Kawasaki® FX850 EFI 72:" 29.5 HP* Kawasaki® FX850 EFI		
DECK HEIGHT	Foot-operated. 1.5" to 4.5" (1/4" increments).	Foot-operated. 1.5" to 4.5" (1/4" increments).	Foot-operated. 1.5" to 5.5" (1/4" increments).		
DRIVE SYSTEM	Commercial-duty Hydro-Gear ZT-3200™. Serviceable w/spin-on filters.	Commercial-duty Hydro-Gear ZT-3400™. Serviceable w/spin-on filters.	Hydro-Gear ZT-4400.		
SPEED (FWD)	Up to 10 мрн.	Up to 10 мрн.	Up to 12 мрн.		
FUEL CAPACITY	8.5 US gallons.	8.5 US gallons.	Dual fuel tank with 12 US gallon total capacity.		
*As rated by the engine	 Mulch kit Dump From Seat bagger (8 bushels) Grass bagger (2-bag powered 7.2 bushels) Mesh side bagger (3 bushels) Steel side bagger (3.5 bushels) Steering lever extension kit FlexForks® Light kit Stripe kit High vacuum kit 	 Mulch kit Dump From Seat bagger (8 bushels) Grass bagger (2-bag powered 7.2 bushels) Mesh side bagger (3 bushels) Steel side bagger (3.5 bushels) Steering lever extension kit FlexForks® Light kit Stripe kit High vacuum kit 	 Semi pneumatic front tires Steering lever extension kit Deck rear anti-scalp wheels 3-bag powered bagger (tz bushels) BacVac bagger (10 bushels) Mesh side bagger (3 bushels) Steel side bagger (3.5 bushels) Flex Forks[®] Mulch kit Light kit Stripe kit Electric deck lift 		

X-RIDE[®]

Stripe kit

• High vacuum kit

Stripe kit

Beacon kit

Flasher kit

Hitch kit

Electric deck lift

Michelin® X® Tweel® Turf

SUPER Z° HYPERDRIVE° SUPER 104°









Visit hustlerturf.com

for more specs.

60" 34.	5нг° Kawasaki® FX820 EV0 EFI	54" 60" 60" 60" 60" 72" 72" RD 72"	27 HP ¹ 27 HP ² 35 HP ³ 35 HP ³ 35 HP ³ 38.5 HP ³ 35 HP ³ 35 HP ³	Kawasaki [®] FX850 Kawasaki [®] FX850 Kawasaki [®] FX1000 Kawasaki [®] FX1000 Kawasaki [®] FX1000 EFI Kawasaki [®] FX1000 Kawasaki [®] FX1000 Kawasaki [®] FX1000	54" 60" 60" 60" 60" 72" 72" 72" 72" 72"		Kawasaki® FX1000 Kawasaki® FX1000 EFI Kawasaki® FX1000 EFI Kawasaki® FX1000 EFI Kawasaki® FX1000 EFI Vanguard® BigBlock EFI Kawasaki® FX1000 Kawasaki® FX1000 Kawasaki® FX1000 Vanguard® BigBlock EFI	104" RD	40 HP* 38.5 HP*	Vanguard® BigBlock EFI w / Oil Guard Vanguard® BigBlock EFI w / Oil Guard
Foot-operated. 1.5" to 5.5" (1/4" increments).		Foot-operated. 1.5" to 5.5" (1/4" increments).		Foot-operated. 1.5" to 5.5" (1/4" increments).		Hydraulic. 1" to 5.5" (1/4" increments)				
Hydro-Gear ZT-5400™.		Hydro-Gear 21cc pumps, Parker TG high torque wheel motors, 3 gal. reservoir, oil cooler w/fan & hot oil shuttle.		HyperDrive industrial Danfoss slipper piston pumps, Parker TG high torque wheel motors, 3 gal. reservoir, oil cooler w/9" fan & hot oil shuttle.		HyperDrive industrial Danfoss slipper piston pumps, Parker TG high torque wheel motors, 3 gal. reservoir, oil cooler w/9" fan & hot oil shuttle.				
Up to 13 мрн.		Up to 14 мрн.		Up to 16 мрн.		Up to 11 n	ИРН.			
12 US Gallons.		Dual fuel tank with 12 US gallon total capacity.		Dual fuel tank with 12 US gallon total capacity.		15 US Gallons.				
 Dump (8 bushe Grass I (2-bag pi Mesh s Steel s Steerir FlexFo Light k 	Mulch kit Dump From Seat bagger (8 bushels) Grass bagger (2-bag powered 7.2 bushels) Mesh side bagger (3 bushels) Steel side bagger (3.5 bushels) Steering lever extension kit Flex Forks Mulch kit Flex Forks Light kit Stripp kit Stripp kit Stripp kit Stripp kit Stripp kit Stripp kit Steering lever extension kit Stripp		 Semi pneumatic front tires Steering lever extension kit Deck rear anti-scalp wheels 3-bag powered bagger (12 bushels) BacVac bagger (10 bushels) Flex Forks® Mulch kit Light kit Sand kit 		 Semi pneumatic front tires Steering lever extension kit Flex Forks[®] Mulch kit Light kit Beacon kit Flasher kit Hitch kit Anti-scalp kit 					

Stripe kit

Beacon kit

Flasher kit

Hitch kit

Electric deck lift

■ Michelin® X® Tweel® Turf

DIESEL Z

SURFER PRO

SUPER 5[®]







DECK SIZE & ENGINE	60" 25 HP* Perkins* 60"RD 25 HP* Perkins* 72" 25 HP* Perkins* 72" 25 HP* Perkins*	36" 15 нр° Kawasaki® FS541 48" 15 нр° Kawasaki® FS541	36" 19Hp" Kawasaki® FX600 48" 22 Hp" Kawasaki® FX691 52" 27 Hp" Kawasaki® FX850 52" 29.5 Hp" Kawasaki® FX850 EFI 60" 27 Hp" Kawasaki® FX850 60" 29.5 Hp" Kawasaki® FX850 EFI		
DECK HEIGHT	Foot-operated. 1.5" to 5.5" (1/4" increments).	Hand-operated. 2" to 4.75" (1/4" increments).	Hand-operated. 1.5" to 5.5" (1/4" increments).		
DRIVE SYSTEM	Tandem Hydro-Gear 21 cc pumps, Parker TG wheel motors, oil cooler with 8" fan.	Hydro-Gear ZT-1800	36": Hydro-Gear 10 cc pump and Parker TL wheel motor. 48/52/60": Hydro-Gear 12 cc pump and Parker TL wheel motor.		
SPEED (FWD)	Up to 11.5 мрн.	Up to 6 мрн.	36": Up to 8 мрн 48/52/60": Up to 9 мрн		
FUEL CAPACITY	14.4 US gallons.	2 US gallons.	36": Up to 6.5 мрн 48/52/60": Up to 7.3 мрн		
*As rated by the engine manufacturer Specifications are subject to change without notice.	 Semi pneumatic front tires Steering lever extension kit Single/dual anti-scalp wheels Flex Forks® Mulch kit Light kit Sand kit Stripe kit Beacon kit Flasher kit Electric deck lift Hitch kit Michelin® X® Tweel® Turf 	 Mulch kit Mesh side bagger (3 bushels) Light kit Stripe kit 	 Mesh side bagger (3 bushels) Steel side bagger (3.5 bushels) Mulch kit Light kit Stripe kit Trash basket Cup holder 		

COMPARISON

SUPER SF

 $38.5\,\mathrm{Hp}^*$

Mud Flap kit

TRIMSTAR®



Kawasaki® FX1000 EFI



Kawasaki® FS541

60" 72" 72"	40 нр* 38.5 нр* 40 нр*	Vanguard® BigBlock EFI w / Oil Guard Kawasaki® FX1000 EFI Vanguard® BigBlock EFI w / Oil Guard	48" 54" 60"	18.5 нр* 22 нр* 23 нр*	Kawasaki® FS600 Kawasaki® FS651 Kawasaki® FS691		
	operated.			perated.			
2" to 5.	.5" (1/4" inc	rements).	1.5" to 4.3" (1/4" increments).				
	-Gear 21cc TG wheel r		Hydro-Gear ZT-2800® w / spin-on filters.				
Up to 1	5 мрн.		Up to 6.3 мрн.				
13.9 US	5 gallons.		3.4 US gallons.				
 Mulch kit Mesh side bagger (3 bushels) Light kit Stripe kit 				el side bag pe kit	gger (3 bushels) ger (3.5 bushels)		

36"

15 HP*

High vacuum kit



HUSTLER FLUID PRODUCTS

Hustler Turf's motor oil, fuel stabilizer, and hydrostatic transmission oil products will help keep your machine running smoothly. Ask your local dealer about availability of these products.



Visit hustlerturf.com/find-a-retailer to locate your nearest dealer.

ACCESSORIES & OTHER PRODUCTS (EACH SOLD SEPARATELY)



2-BAG POWERED BAGGER

Bagger has a 7.2-bushel capacity. Available on FasTrak® and FasTrak® SDX.



STEEL SIDE BAGGER

Bagger has a 3.5-bushel capacity. Available on FasTrak, FasTrak SDX, X-ONE, Super S°, and TrimStar°.



BACVAC

Electric actuated DFS bagger system. The BACVAC has a 10-bushel capacity. Available on X-ONE, Super Z, and HyperDrive.



3-BAG POWERED BAGGER

Bagger has a 12-bushel capacity. Available on X-ONE $^{\circ}$, Super Z $^{\circ}$, and HyperDrive $^{\circ}$.



MESH SIDE BAGGER

Electric actuated DFS bagger system. The BACVAC has a 10-bushel capacity. Available on X-ONE, Super Z, and HyperDrive.



MICHELIN® X® TWEEL® TURF

Airless radial tires designed to help minimize downtime caused by flat tires and unseated beads. Available on X-ONE, Super Z, HyperDrive, and Diesel Z.



FLEX FORKS[®]

Designed to provide operator comfort and an even cut, especially over uneven terrain or at high speeds.



STEERING EXTENSION KIT

Allows for height adjustment of steering levers to help make your mowing experience as comfortable as possible.



STRIPE KIT

Helps provide a professional, manicured finish to your lawn. Depending on the mower, rubber flap or steel cylinder options are available.



MULCH KIT

Recycles clippings back into the soil to reclaim nutrients for your lawn.



LIGHT KIT

Help extend productivity into late hours. Kit contains two high-quality 12-volt lights with a switch that mounts in the instrument panel.



SEMI-PNEUMATIC TIRES

Designed to help protect against flat tires.

FLEET PROGRAM

The Hustler fleet program is one of the most aggressive in the industry. We value loyalty and reward our customers for it. To qualify, you only need to purchase 2 units.

Once you're in the program, your fleet pricing is good for a rolling 12 months. Add a unit to your fleet in that time and your 12 months starts over.



# OF UNITS PURCHASED	FLEET DISCOUNT		
2 Units	25% off MSRP		
4 or More Units	27% off MSRP		

DETAILS & GUIDELINES:

- If you purchase an additional eligible unit within 12 months of the original invoice date, the same rebate % originally paid per unit will be applied.
- You can continue to extend your fleet discount with purchase of at least one eligible unit during each subsequent 12-month period.
- This additional sale does not increase the original number of units sold. You
 retain your original bracket discount, subject to current published MSRP at the
 time of additional sale.
- Retail financing may be used unless otherwise stated in program.
- Programs cannot be used in conjunction with other rebates or promotions unless specifically stated.

ELIGIBILITY:

Customers who purchase 2 or more eligible products on the same invoice.

ELIGIBLE UNITS:

FasTrak (2021 model and newer)

FasTrak SDX

X-ONE

X-RIDE

Super Z

Super Z HyperDrive

Hustler Diesel Z

TrimStar

Super S

Super 88

Super 104*

Super SF

Surfer Pro**

IT'S A WENTALITY



NOTES



